

How to design a bespoke playground: Guide book



How to make a bespoke playground

Guide book

When regular playground is not enough, this book offers you step-to-step guidance how to start designing a custom playground, that is unique in looks, rich in play experience, financially sustainable, and safe to use.


As your Nordic turnkey partner, we take pride in creating unforgettable experiences that offer high play value and encourage repeat visits. At Lappset, we are passionate about play and committed to delivering exceptional family experiences.

We are serious about play!



Table of contents

ctivity structure that feels own	
our design process	(
efining budget scope	8
hoosing design language	10
reat Concepts	1:
Nammoths in Harwood Park, USA	1:
oi Fish, Australia	2
yberpunk Worm, Hong Kong	24
ornamental Tree, Australia	20
lordic Crown, Norway	28
1agical Projects	30
astle in Laune, Finland	30
ighthouse, France	38
aringal Hub, Australia	4:
anua Zoo, Finland	48
homas St. Inclusive, Australia	54
lot Air Balloon, Finland	50
irate Ship & Skull Island, Germany	58
Benny's Snaceshin Denmark	6

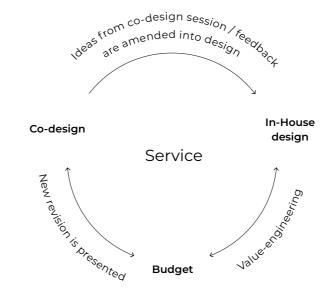


Activity structure that feels own

With over 50 years of experience, high quality, sustainable materials and playground safety are in the core when bringing unique and playful locations to life.

We provide our customers a turnkey service, where the end result is a co-designed and unique activity structure that feels like own.

You as a designer, investor or operator get to keep your focus on overseeing that every piece in the puzzle fits together in a coherent way.



Co-design

Main purpose of co-design is to understand customer needs and amend the design accordingly.

In-House design

In between co-design sessions, the latest ideas are evaluated with engineers and developed further by concept design team.

Budget

In between co-design sessions, the estimated costs are being calculated.



Our design process

Concept design starts with collaborative Co-Design -phase with the customer to set up the concept design principles for the rest of the project.

The whole design phase is conducted with short sprint convention and regular check-up meetings with the customer professionals, and customized and adapted to fit your processes and needs.

Lappset bespoke design & build

Process

Kick off workshop

Concept design

Construction design

Delivery

Manufacturing

Installation

Handover



Karingal Hub – Photo by our channel partner Lark Industries, Australia.

Defining budget scope

When it comes to finding the perfect solution for your needs, it's crucial to set clear expectations right from the start. And one essential aspect to consider is your budget scope. Defining your budget early on helps us understand the parameters within which we can work together to create a tailored solution that fits just right!

Remember, a higher budget grants us greater flexibility when it comes to theming elements. With more resources at our disposal, we can explore creative avenues, experiment with new designs, and deliver an exceptional experience that truly stands out.

However, even if you have a smaller budget, worry not! Our expertise lies in maximizing the potential of existing modules. We'll ensure they are utilized in innovative and ingenious ways, transforming your project into something extraordinary.

Low

What to expect:

- · Moderate size (~50 m² 150 m²)
- \cdot Frame from existing modules
- Using existing play functions
- · 2D theming

Mid


What to expect:

- · Large size (~150 m² 500 m²)
- Custom designs in structures and play functions
- Existing module system can be expanded with unique shapes
- · 2D and 3D theming

High

What to expect:

- · Landmark size (~350 m² +)
- Custom designs in structures and play functions
- Expanded modular system and/or completely custom frame structures
- · 2D and 3D theming





Choosing design language

When it comes to the design direction of your dream project, we believe in getting involved early to ensure a clear and feasible vision right from the start.

We offer two distinct design directions that will ignite your imagination and bring your project to life. The first option is a sculptural and architectural that seamlessly integrates with its environment. Picture a structure that becomes a work of art, either a landmark, or blending harmoniously with its surroundings.

On the other hand, we can start from captivating a story, and making a themed area for those seeking an immersive adventure. Imagine stepping into a world of pirates, where every corner is a new chapter waiting to be explored.



No matter which design direction you choose, we have you covered: our modular building blocks, Nordic pine or steel, provide the perfect foundation, saving you time and effort. You don't have to start from scratch — we'll assist you in crafting a remarkable experience using our tried-and-true elements.

1. Sculptural designs

Architectural and playable landmarks that blend with the surroundings.

2. Themed designs

Story based designs that create their own imaginary world.



Great Concepts

_

Mammoths in Harwood Park, USA

Project by our channel partner SPEC.


Mammoth landmark activity stuctures.

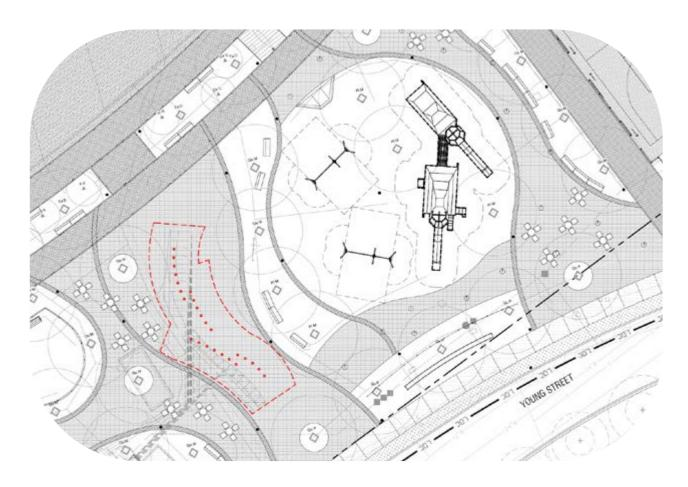


First mock up from sketch by the landscape architect.





























Cyberpunk Worm **CONCEPT**








Magical Projects


Castle in Laune, Finland












Lighthouse in Holiday Resort L'Océan Breton, France








Karingal Hub in Karingal, Australia


Project and photos by our channel partner Lark Industries.









Small footprint, lots to do.






Karingal Hub – Photo by our channel partner Lark Industries, Australia.




Small footprint, lots to do.




Karingal Hub – Photos by our channel partner Lark Industries, Australia.






Ranua Zoo in Ranua, Finland










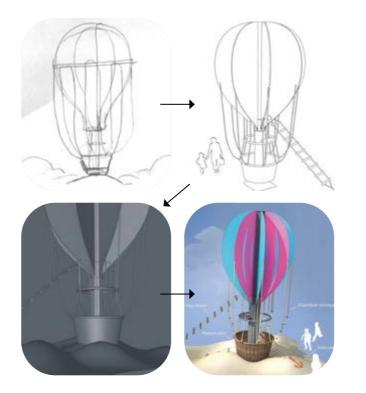


Thomas St. Inclusive Playscape in Victoria, Australia

Project and photos by our channel partner Lark Industries.











With effect lights during evening hours.






Pirate Ship & Skull Island in Legoland, Germany











Kraftsman Commercial Playgrounds & Water Parks

19535 Haude Rd. Spring, TX 77388 800.451.4869 info@kraftsmanplay.com

kraftsmanplay.com





